

Attn: HOD Science

17th April 2016

Invitation for AstroChallenge 2016

Dear Sir/Mdm in-charge:

The **AstroChallenge 2016** Committee cordially invites your school to participate in the 12th Annual Singapore Astronomy Competition – **AstroChallenge 2016** to be held on 1st, 8th and 11th of June 2016.

AstroChallenge is an annual astronomy competition jointly organised by the Astronomical Societies of National University of Singapore and Nanyang Technological University. The competition is specially tailored for students in Secondary Schools, Junior Colleges and Polytechnics. **AstroChallenge** aims to enhance students' interest and knowledge in astronomy, and hopes to foster closer inter-school ties through the common interest of astronomy. Students will be exposed to a comprehensive array of questions that range from theoretical to practical astronomy.

This year, the syllabus will be released to aid schools in their preparation for **AstroChallenge**. While these guidelines are not exhaustive, it is hoped that they will serve as a useful tool for schools (especially new participants) in determining the extent of **AstroChallenge**.

schools (especially new participants) in determining the extent of AstroChallenge .
Please refer to the Appendix for more information with regard to:
☐ Schedule of events and information on competition rounds
□ Entry requirements
☐ Registration – payment and procedure
☐ Syllabus – general guidelines on the scope of AstroChallenge
Students may also refer to our website at http://www.facebook.com/astrochallenge/ for more information. Enquiries can be made to astrochallenge@gmail.com .

We hope to present a rigorous, challenging and fun competition which will be a good opportunity for your students to gain exposure and learn more about astronomy! We look forward to seeing you at **AstroChallenge 2016!**

Sincerely, James Lim Chairperson AstroChallenge 2016 Committee



Appendix

Schedule of Events and Information on Competition Rounds

1. Day 0: Orientation Day (1st June)

- We will be introducing Orientation Day this year for the registration of teams prior to Day 1 in bid to facilitate the administrative flow of events during the actual event.
- As a result, we would also be having some simple interaction activities for participating schools/teams.
- This has been arranged to be held in NUS, Yusof Ishak House Student Lounge.

1. Rounds for Day 1 (8th June)

- MCQ Individual Round
- Data Analysis Team round
- Observation This round is only for participants from the **Senior Category**. It will be an inter-school event, so participating schools will only have to send one telescope regardless of the number of teams sent. Schools will not be allowed to use a computerized scope. Necessary arrangements will be made if the school is unable to send an approved telescope. Please indicate the specifications of the telescope to be used in the registration form.

2. Rounds for Day 2 (11th June)

- *Project Round* For this year's project round, teams are required to prepare a video, as well as set up a booth in exhibition format on the actual day (Day 2) itself. The details concerning the project will be emailed to all participating schools on a later date.
- *Finals* There will be final rounds for **both categories**, namely the Senior Category and Junior Category.

Details of the rounds, and rules and regulations for the competition will be sent in early May via email to the teacher-in-charge and respective team leaders. Please ensure that you will be contactable via email.



Entry Requirements

- 1. Schools are free to send in any number of teams per category.
 - Senior Category
 For all Junior Colleges, Polytechnics, and Institutes
 - Junior Category
 For all Secondary Schools
 Schools with Integrated Programme (IP) may also send their students in the Junior Category if they are in a year system equivalent to Secondary 4 or below.
- **2.** Only one team from each school can qualify for the finals of each category. IP schools can have one team in the Junior Category finals and another team in Senior Category finals.
- 3. In response to participant feedback, the organisers have decided to open up AstroChallenge to **mixed teams**: teams comprising of participants from different schools. For the purposes of the competition, these mixed teams will be treated as coming from an entirely separate school. In other words, mixed teams in the Senior Category will be expected to bring their own telescope. They will not be allowed to share telescopes with the originating schools.

Registration –Payment and Procedure

- 1. There will be a \$60 registration fee per team for Senior and Junior Category which can be paid by cash only. Payment should be made on the Orientation day, 1st June 2016. Late registrations and amendments after the registration will be subject to an administrative surcharge of \$10.
- 2. Registration will be done online through http://www.astrochallenge.org/. Please register before 15th May 2016.
- 3. Should there be a change in team composition after the registration deadline, the AstroChallenge Committee reserves the right to charge an extra \$10 administrative fee.



NUS-NTU AstroChallenge Syllabus

This syllabus has been compiled as a preparation guide for AstroChallenge. It is the quiz-masters' utmost wish that the focus of the paper be shifted away from trivia-based learning towards a more conceptual approach focused on understanding and application. By encouraging such an approach, AstroChallenge aims to promote a scientific and logic based reasoning process that students will not only be able to apply to Astronomy, but also to the major sciences taught in the school's curriculum. The Syllabus will be uploaded on the website at www.astrochallenge.org.

This syllabus can and will be subjected to minor changes from time to time.

Basic Celestial Mechanics

Participants will be required to have a good grasp of geometry and basic trigonometry in the context of astronomy. They are also encouraged to have a good understanding of the physics behind celestial mechanics.

- 1. Account for the motion of celestial bodies
- 2. Understand the concept of the celestial sphere, coordinate systems, orbits of planets, and terminology including conjunction, opposition, elongation, aphelion, perihelion
- 3. Be familiar with Earth's orbital motion; the difference between solar and sidereal day, tropical and sidereal year; and the analemma
- 4. Relate Earth's axial tilt and precession with basic astronomical timekeeping
- 5. Be familiar with the basis of lunar and solar calendars
- 6. Understand the occurrence of transits, lunar and solar eclipses

History of Astronomy

Participants are expected to understand the significance of astronomical discoveries in the context of their respective topics. It is also highly encouraged that participants learn how competing theories in the past are disproved or reinforced. Participants will not be specifically tested on the names of astronomers or physicists and their work.

The Solar System and extrasolar systems.

Participants are not required to know the specific names of asteroids, moons, or Kuiper-belt objects. Memorisation of physical data as well as specific names of geographical features pertaining to the Sun and planets is not required. Geology of Earth will not be covered.

- 1. Understand the formation of planets, namely the nebular hypothesis, protoplanetary disks, accretion mechanisms, planetary migrations and the Nice Model
- 2. Recall distinct features and geology of Solar System planets and their respective major natural satellites along with theories regarding their formation and/or mechanism
- 3. Compare and contrast various theories of the Moon's formation



- 4. Account for the formation, decay and composition of planetary rings
- 5. Be familiar with Roche limit and resonance orbits in relation to orbital stability, rings and asteroid belt formation
- 6. Describe the location of the Asteroid belt, Trojan Asteroids, Kuiper Belt, Oort Cloud and the properties of its members as well as theories of formation
- 7. Know Kepler's Laws of Planetary Motion
- 8. Be familiar with associated theories related to the formation of comets
- 9. Be aware of hypothetical theories of planets and other objects Vulcan, Nemesis, Planet X, as well as tests of these theories
- 10. Understand the methods of detecting and studying exoplanets

The Sun, the Stars and Stellar Evolution

Participants are not required to memorise specific names of stars or star clusters nor will they be required to memorise specific examples of deep space objects. A good understanding of thermodynamics and the ideal gas law is encouraged here.

- 1. Recall physical properties of the Sun and the solar interior
- 2. Understand the solar cycle, sunspots, solar flares and coronal mass ejections
- 3. Understand the solar neutrino problem and its resolution
- 4. Understand the process of stellar nucleosynthesis and dominant pathways
- 5. Understand the mechanism of the proton-proton chain, CNO cycle and the triple-alpha process
- 6. Understand the concepts of magnitude, luminosity and brightness in relation to celestial objects
- 7. Be familiar with blackbody radiation in relation to physical properties of stars, including temperature, mass, and radius
- 8. Know the significance behind the Hertzsprung-Russell Diagram as well as how it is used and constructed in practice
- 9. Describe interstellar matter and different types of nebulae
- 10. Account for the extinction and reddening of light
- 11. Know the mechanism of stellar birth and evolution
- 12. Know the formation of Star Clusters, and illustrate Open clusters and Globular Clusters on HR diagrams
- 13. Understand the concept of metallicity, with relation to stellar generations (Pop I, Pop II and Pop III stars)
- 14. Recall the various types of variable stars and their mechanism of pulsation, most notably Cepheids
- 15. Know the classification of binary stars and their light curves
- 16. Understand the processes occurring in mass transfer binaries and how the Roche limit and Roche Lobe applies
- 17. Account for stellar explosions: Planetary nebulae and Supernovae (Ia and II)
- 18. Be familiar with accretion disk mechanisms
- 19. Describe the mechanism and evolution of pulsars
- 20. Account for Gamma-ray bursts and X-ray bursts
- 21. Describe the structure of black holes
- 22. Recall the no-hair theorem coined by John Wheeler



Relativity

Questions pertaining to relativity will only be asked in relation to an astronomical setting. General Relativity will only be tested in a non-qualitative sense while adequate formulas will be provided for Special Relativity

- 1. Recall the postulates of General Relativity and Special Relativity
- 2. Understand the consequences of General Relativity and Special Relativity, and how they differ from classical mechanics.
- 3. Perform calculations using the Lorentz factor and transformations

Observational Techniques in Astronomy and Empirical Applications

Participants are not required to memorise specific names, dates nor destinations of manned or unmanned spacecraft. They should understand the use of the following:

- 1. Understand the construction of the cosmic distance ladder scale derivation, theoretical foundations as well as common standard candles (Type Ia, Cepheids and RR Lyrae stars)
- 2. Know how to find distances to stars and galaxies through techniques such as spectroscopic parallax, main sequence fitting and other given distance relations
- 3. Understand how to measure the Astronomical Unit and distances within the Solar system
- 4. Adaptive and corrective optics
- 5. Radio telescopes and the use of interferometry
- 6. Advanced telescopes operating in the entire electromagnetic spectrum
- 7. Understand the reasons for the global distribution of large professional telescopes

Galaxies

Participants are not required to identify specific galaxies with their Messier/NGC numbers

- 1. Recall the size and structure of the Milky Way, such as distribution of star clusters
- 2. Describe the density wave model of spiral arms and how it results in stellar formation
- 3. Account for the rotation curve of galaxies via the idea of dark matter
- 4. Recall the Shapley-Curtis Debate and differing arguments from each side
- 5. Give a brief account of Hubble's classification in his tuning fork diagram as well as various types of galaxies.
- 6. Understand the processes behind galaxy mergers, collisions, and interactions, as well as how this affects galaxy evolution.
- 7. Understand the mechanism of radio galaxies with active galactic nuclei.
- 8. Account for radio lobes and galactic jets with superluminal motion
- 9. Distinguish between Seyfert galaxies, quasars and blazars
- 10. Understand the difference between hot dark matter and cold dark matter, and their significance in the formation of galaxies
- 11. Be familiar with galaxy clusters, Superclusters and cosmic voids



Cosmology

Participants are not required to focus on speculative theories such as Parallel Universes or the Oscillatory Universe Model. Topics that are linked closely with particle physics such as The Standard Model or string theory will not be covered as well.

- 1. Compare the merits and demerits of Big Bang Theory and Steady State Theory
- 2. Have an understanding of the fundamental forces of the universe and their roles in the Big Bang Theory.
- 3. Understand Olbers' Paradox and its resolution
- 4. Appreciate the significance of the cosmological principle
- 5. Understand that the fate of the Universe depends on critical density and entropy
- 6. Appreciate the importance of the cosmic microwave background radiation
- 7. Understand the theory of inflation and why it was required
- 8. Resolve the flatness problem and horizon problem
- 9. Appreciate the cosmological constant and its relation to dark energy
- 10. Describe and differentiate potential explanations for dark matter
- 11. Appreciate the means of detecting gravitational waves

Life in the Universe/SETI/METI

Participants are encouraged to have a good biological background in regards with this topic and should understand the conditions for life in relation to an astronomical setting. Memorising of specific exoplanets are not required.

- 1. Understand why Earth is the most suitable planet for carbon based lifeforms in the solar system
- 2. Appreciate the different theories for the origin of life on Earth
- 3. Understand the risks due to near-earth asteroids
- 4. Appreciate the importance of the Carbon atom to life
- 5. Appreciate Drake's equation and its significance in relation to extraterrestrial life (memorisation of formula is not required)
- 6. Understand why the water-hole region may be used for communication

Practical astronomy

Participants are encouraged to be exposed to amateur astronomy as a hobby and be familiar with its equipment and terms. Handling of a telescope is required during the Observation Round for seniors.

- 1. Discuss the designs, merits and demerits of various telescope designs and mounts
- 2. Describe the property of images formed through optical elements of an astronomical set-up
- 3. Understand that light gathering power is dependent on aperture, not magnification; calculate resolving power using Rayleigh criterion and Dawes' limit
- 4. Show a basic understanding of astrophotography and associated techniques
- 5. Understand the terms field of view, eye relief and exit pupil and other related terms



- 6. Appreciate the use of telescope accessories
- 7. Demonstrate an understanding of focal length and focal ratio (speed rating) of a telescope
- 8. Understand factors that determine magnification
- 9. Describe how certain aberrations could be minimized or prevented
- 10. Be familiar with common naked-eye, binocular or telescope targets often seen from Singapore throughout the year
- 11. Be familiar with the major constellations for the different seasons
- 12. Know common procedures for maintenance of astronomical equipments
- 13. Be familiar with the use of star-charts/planispheres, declination and right ascension with respect to equatorial mounts
- 14. Describe different methods and the significance of polar alignment



Appendix IV – Maps of Competition Venues

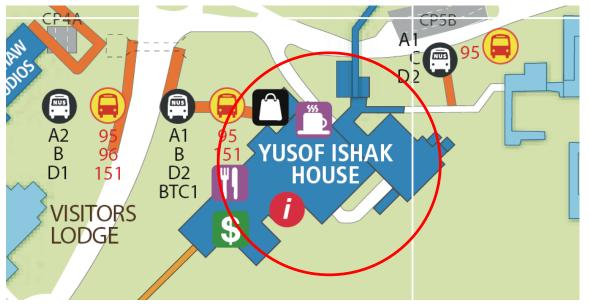
Map of NTU - LT1A



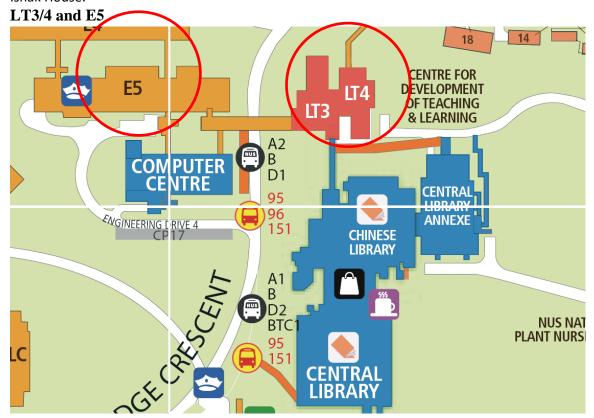
If you need direction to go to LT1A from Pioneer MRT by bus 179, please refer to this link: http://goo.gl/maps/8L7dP



Map of NUS Yusof Ishak House (Day 0)

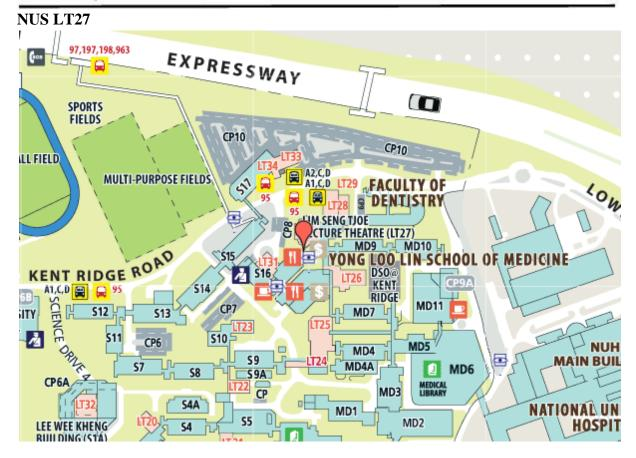


You may take shuttle bus A1, D2 or public bus 95 from Kent Ridge MRT Station to get to the Yusof Ishak House.



Similarly, you may take shuttle bus A1, D2 or public bus 95 from Kent Ridge MRT Station and alight at the Central Library. We will be taking a short tour at the end of Day 0.





If you need direction to go to LT27 NUS from Kent Ridge MRT by bus 95 or NUS Internal Shuttle Bus A1 or D2, please refer to this link: http://goo.gl/maps/I21VO